UNDERGROUND MINING ENGINEERING 32 (2018) 61-74 UNIVERSITY OF BELGRADE - FACULTY OF MINING AND GEOLOGY UDK 62 ISSN 03542904

Review paper

CRITERIA FOR CO2 STORAGE IN GEOLOGICAL FORMATIONS

Lola Tomić¹, Vesna Karović Maričić¹, Dušan Danilović¹, Miroslav Crnogorac¹

Received: April 21, 2018

Accepted: June 8, 2018

Abstract: CO_2 storage in geological formations represents today one of the main new technological solutions for CO_2 emission mitigation. Carbon capture and storage technology (CCS) includes capture of anthropogenic CO_2 from various emitters, its transportation and injection in different types of geological formations such as: depleted oil and gas reservoirs, saline formations, unmined coal beds, partially depleted oil reservoirs for enhanced oil recovery (EOR–CO₂ method) and others. The analysis of numerous criteria that are determining the success of process implementation from a technical, safety, ecological and economic point of view is necessary for considering the optimal CO_2 geological storage option.

In this paper, an overview of CO_2 geological storage types is presented, with an emphasis on criteria for selection of most adequate CO_2 storage option. They include geological, physical, thermodynamic, hydrodynamic, techno economic, social criteria, as well as the regulatory issues that are key factors for CCS technology development and further deployment.

Keywords: CO₂, emission mitigation, geological storage, criteria

1 INTRODUCTION

Since the beginning of industrial revolution in 18th century until to date, the concentration of greenhouse gases in the atmosphere has a trend of continuous growth. It is known that the largest impact on the climate change has a CO₂ emission, with a share of 80% in the total emission of greenhouse gases (EPA, 2018). CO₂ is the fossil fuel combustion product during the process of electricity generation, industrial activities and transport.

One of the recent solutions for CO_2 emission mitigation is CO_2 geological storage. This option includes capture of anthropogenic CO_2 , its transportation and injection in different types of geological formations such as: depleted oil and gas reservoirs, saline formations, unmined coal beds, injection in partially depleted oil reservoirs for enhanced oil recovery (EOR– CO_2 method), and others (salt caverns, basalt formations, shales). It is considered that CO_2 emission by implementation of CCS technology could be decreased by 2050 for 20% (Aminu et al, 2017). Besides that, main factors that affect lowering global CO_2 emission are: increasing energy efficiency (less emission for 36%), use of renewable

¹ University of Belgrade – Faculty of Mining and Geology

Emails: <u>lola.tomic@rgf.bg.ac.rs; vesna.karovic@rgf.bg.ac.rs; dusan.danilovic@rgf.bg.ac.rs;</u> <u>miroslav.crnogorac@rgf.bg.ac.rs</u>;

resource (less emission for 21%), nuclear energy (less emission for 6%) and using the natural gas instead coal would reduce emission by 18% (IEA, 2008).

In comparison with other types of geological formations, it is considered that the most suitable formation for storage CO_2 are depleted oil and gas reservoirs or partially depleted oil reservoirs where CO_2 is injected for enhanced oil recovery (EOR– CO_2 method). Main reasons for that are: structure of oil and gas reservoirs as an oil or gas-bearing accumulation is safe for CO_2 storage, a long-term exploitation period implies availability of sufficient reservoir data, i.e. well knowing of the future storage characteristics, and presence of needed infrastructure (Aminu et al, 2017).

In this paper are presented types of CO_2 geological storage with emphasis on criteria for selection of optimal CO_2 storage option. They include geological, thermodynamic, hydrodynamic, techno-economic, social criteria as well as regulatory issues that are the key factors for CCS technology development and further deployment.

2 GEOLOGICAL STORAGE OF CARBON DIOXIDE

 CO_2 storage in geological formations in relation to other storage options (oceanic storage and carbonation) is an optimal solution from an economic, safety and environmental protection aspect. Geological formations that ensure a safe storage of CO_2 over a long period of time are primarily: depleted oil and gas reservoirs, unmined coal beds and saline formations. A certain amount of CO_2 can be stored during the CO_2 injection process for increasing oil recovery (EOR-CO₂). Also, the potential storages of CO_2 are: salt caverns, basalt formations, and oil or gas rich shale. The possibilities of their application for these purposes are in the research phase for now. Figure 1. shows the types of CO₂ geological storages.




Figure 1 CO2 geological storage options: 1. Saline formations, 2. Unmined coal seems 3.EOR projects 4. Depleted oil and gas reservoirs (Global CCS Institute, 2015)

Current worldwide CO_2 storage projects in geological formations are given in figure 2. In Europe, the first demonstration project of CO_2 injection into offshore saline formation, Sleipner in Norway, started 1996, and more than 17 Mt CO_2 has been injected (IEA, 2017). In addition, the largest ongoing projects are In Salah, Algeria, where 1 Mt CO_2 is injected per year into onshore saline aquifer, as well as Weyburn in Canada, that is combination of CO_2 storage and enhanced oil recovery. In this oil field, 1,8 Mt CO_2 is injected per year and CO_2 source is coal gasification facility in North Dakota over 300 km away (Franklin, 2009).



Figure 2 Current worldwide CO₂ geological storage projects (Franklin, 2009)

Depleted oil and gas reservoirs

Comparing to the other types of geological formations, CO_2 storage in depleted hydrocarbon reservoirs is considered as the most suitable option.

The main reason for this is the presence of least risk and uncertainty for possible leakage of CO_2 due to a high degree of reservoir exploration, long period of production that means large number of reservoir data is collected, as well as an available production history that enables correct storage capacity estimate.

The presence of infrastructure is very important, i.e. injection wells and surface facilities, since that significantly reduces storage costs. Possible CO_2 migration paths to the surface at this type of storage could be many existing wells. The estimated storage capacity varies between 675 and 900 Gt CO_2 (Global CCS Institute, 2014),

Unmined coal seams

The possibility of storage in unmined coal seems is functioning at the principle of CO_2 adsorption at the coal surface and in fractures, where the methane is recovered because of CO_2 higher adsorption capacity compared to methane (IEAGHG, 2007). Besides storage, this method is at the same time an enhanced coalbed methane recovery (ECBM).

The estimated storage capacity range is 3-200 Gt CO₂ (Cook, 2012).

Saline aquifers

Saline aquifers in comparison with other types of geological formations have the largest potential storage capacity, and for this reason they are considered very important. The lack of CO_2 storage in aquifers is that they have not been explored in detail, and there are no built infrastructure (injection wells and pipelines). Storage in these formations requires large investments to minimize the possible risks of CO_2 leakage.

The trapping mechanisms such as structural trapping, residual trapping solubility and mineral trapping occur in different periods of time and increase storage safety, figure 3 (Aminu et al,2017; CGS Europe, n.d.).

The estimated storage capacity varies between 1 000 and 10 000 Gt CO₂ (Cook, 2012).

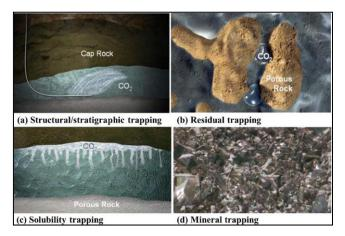


Figure 3 Trapping mechanisms in saline aquifers for safe CO₂ storage (Aminu et al, 2017)

64

Enhanced oil recovery (EOR-CO₂ method)

 CO_2 injection method has been used in petroleum industry for over 40 years as an enhanced oil recovery method, but recently it represents a promising technology for mitigating greenhouse gas emission as a carbon storage method (Karović Maričić et al, 2015).

As in the case of depleted oil and gas reservoirs, knowing the reservoir and fluid characteristics, production history and presence of infrastructure, provides safe and relatively economical storage.

In comparison with depleted oil and gas reservoirs, storage capacity is significantly lower, because 30-40% of injected CO_2 is stored in pore space by dissolution in oil, while the rest of CO_2 is produced along with oil, separated from it on the surface and re-injected into the reservoir for enhancing oil recovery (IPCC, 2005).

In 2011, IEAGHG conducted a study on the assessment of CO_2 storage capacity and concluded that possible storage capacity during EOR– CO_2 process is around 370 billion tons (Kuuskraa et al, 2013).

Salt caverns, basalts and oil or gas shale

These types of formations have not been explored sufficiently yet, but it is considered that they have no significant storage potential. Basalts are interesting because the injected CO_2 could react with silicate minerals and become minerally accumulated. Salt caverns are more explored than basalts. The main problem for storing CO_2 in them is closing the caverns. Oil and gas shales are found around the world, but CO_2 storage options in these formations have not been developed yet, and it is considered that storage capacity may be significant (IPCC, 2005). At the present, there are no data on storage capacity in oil and gas shales.

3 CRITERIA FOR CO₂ GEOLOGICAL STORAGE

Before making a decision on geological storage of CO_2 , it is necessary to carry out an analysis of numerous criteria that are determining the success of process implementation from a technical, safety, ecological and economic point of view.

The criteria for CO2 geological storage can be divided into the following groups (Bach, 2000; Llamas, 2014):

- 1. Geological
- 2. Physical (thermobaric conditions), thermodynamic and hydrodynamic
- 3. Techno-economic, social and regulatory

3.1 Geological criteria

The basic geological parameters that affect selection of potential formation-candidate for CO_2 storage are: type of basins i.e. reservoir, reservoir volume, porosity, permeability, depth, thickness, permeability of cap rocks, seismogenic potential of faults and stressed state of rock. The degree of basin exploration and hydrocarbon potential (if storage is considered in partially or fully depleted hydrocarbon reservoir) are also of great importance (Aminu et al, 2017).

The most appropriate types of basins for CO_2 storage are sedimentary ones where the most geological formations (hydrocarbons reservoirs, coal beds and saline aquiferspermeable rocks with pores filled with salt water) as the potential storage sites are located. As far as safety is concerned, CO_2 geological storage requires tectonically stable areas.

The pore space volume primarily determines the size of the storage capacity. Many methods have been developed for storage capacity estimate based on different parameters depending on the type of storage. For CO_2 storing in depleted oil or gas reservoirs or during EOR-CO2 process, the following parameters are considered: values of original oil in place or gas in place (OOIP or OGIP) recoverable oil or gas reserves, reservoir pressure and temperature, reservoir rock volume, porosity, water saturation, potential water inflow, phase behavior of CO_2 , CO_2 solubility in water and possible spill point. For deep saline aquifers, besides aquifer characteristics, the significant parameters are water salinity, CO_2 solubility in water, as well as the presence of cap rocks' continuity. The most important parameters for coal beds are thickness and gas sorption capacity, and for estimating the storage capacity in the salt cavern are fracture threshold, stress state and the size of the cavern (Hsu, 2012; Bach, 2002).

Storage capacity is a complex parameter that depends on the above-mentioned parameters and on technical and economic factors. Taking account all these factors, the method for techno-economic estimate of hydrocarbon reservoirs and aquifers' capacity is defined by Carbon Sequestration Leadership Forum (CSLF, n.d.) that uses resource and reserve approach (Bach, 2007; CSLF, n.d.). The Carbon Sequestration Leadership Forum (CSLF, n.d.) is the international association of 24 countries and the European Commission that is engaged in the development and deployment of CCS technologies. In figure 4 is presented CSLF pyramidal classification that includes: theoretical, effective, practical and matched capacity.

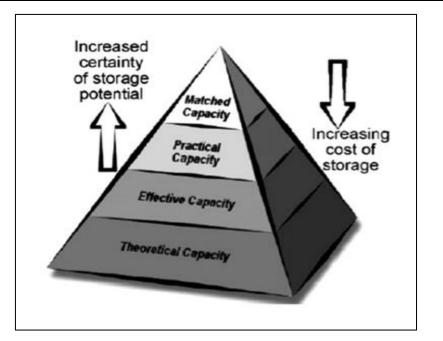


Figure 4 Techno-economic pyramid for CO₂ storage capacity (Zhao, 2014)

The theoretical capacity represents the total volume of the pore space where it is possible to inject CO_2 and this is the highest estimated value of the potential storage capacity. Its value corresponds to the OOIP or OGIP in case of storage in depleted oil and gas reservoirs. The effective capacity is part of the theoretical capacity, and it refers to a pore space that can be swept by injected CO_2 .

Its value corresponds to the recoverable oil and gas reserves for storage in depleted oil and gas reservoirs. For aquifers, effective capacity depends on the pore volume, CO_2 density and the aquifer characteristics.

Practical capacity estimate is based on the effective capacity value and certain economic and technical factors. The matched capacity, shown at the top of pyramid, has highest probability of estimate accuracy because it is determined on the basis of the largest number of data used in complex studies that include preliminary multicriterial analysis, laboratory analysis, integrated reservoir numerical modeling and implementation of CO₂ injection pilot test.

Optimal values of reservoir and fluid parameters for preliminary screening of possible CO_2 storing during the EOR- CO_2 process and in aquifers are given in Table 1 and 2. The reservoir parameters of the depleted hydrocarbon reservoirs as the potential storage, do not differ from the reservoir parameters of EOR- CO_2 process. In dependence whether

the oil displacement by injected CO₂ is realized in miscible or immiscible conditions in EOR-CO₂ process, favorable depth and temperature values are differentiated. Miscible CO₂-oil process requires higher pressure values than minimum miscibility pressure, so that requires greater reservoir depth.

Table 1 Optimal reservoir and fluid parameters for EOR -CO₂ (Terry, 2001)

	Value
Density,ºAPI	>25
Viscosity, mPas	<12
Oil saturation, %	>30
Formation type	sandstone or carbonate
Net thickness,m	5-7,5
Permeability, 10 ⁻¹⁵ m ²	non-critical
Depth,m	>600

Table 2 Optimum reservoir and water parameters (Chadwick et al, 2008)

Reservoir and fluid parameters		
Depth, m	1000-2500	
Thickness, m	>50	
Porosity, %	>20	
Permeability, mD	>300	
Salinity, mg/l	>100 000	

The properties of the aquifer cap rocks should provide "hermetic storage" that implies their lateral continuity, thickness greater than 100 m and the capillary entry pressure has to be significantly higher than the buoyancy force of the underlying CO2 column (Chadwick et al, 2008).

According to IEA-GHG (2005), favorable qualitative parameters for CO_2 option storage in CBM include: laterally continuous thick, few seams, no faulting and folding, depth less than 1500 m, high gas saturation and ability to dewater the formation. Favorable quantitative parameters according to numerical simulation study results of (Pratama et al, 2017) are given in Table 3.

Table 3 Optimum reservoir parameters (Pratama et al, 2017)

Reservoir parameters	
Depth, m	>500
Reservoir temperature, °C	<100
Fracture permeability, mD	>2
Matrix porosity %	>0,5

When the criterion of basin exploration degree is considered, it is obvious that the best choice is CO_2 storing in mature basins with known resource potential (estimated hydrocarbon potential-OOIP, OGIP and recoverable reserves) since this implies the availability of sufficient data for feasibility studies and ensures better storage safety.

3.2 Thermodynamic and hydrodynamic criteria

Thermodynamic criteria include temperature gradient and pressure gradient. CO_2 is injected into the reservoir in supercritical state achieved by compression and heating it above the critical point, i.e. pressure above 7.38 MPa and temperature above 31.1 °C. In these conditions, CO_2 has properties of gas and liquid, that is density of liquid and viscosity of gas. For conditions of hydrostatic gradient in the formation and geothermal gradient of the Earth (25-30 °C /km), the minimum depth for CO_2 injection in supercritical state is about 800 m. With depth increase, the volume of injected CO_2 is significantly reduced (Aminu et al, 2017). Figure 5 shows change in CO_2 volume at surface and reservoir conditions in supercritical state.

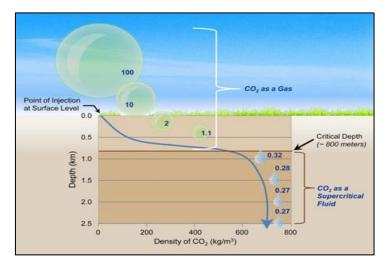


Figure 5 CO2 volume change at surface and reservoir conditions in supercritical state (NETL, 2018)

For increasing storage safety, CO_2 is injected at the depths greater than 1000 m. The maximum depth for injection is about 2500 m, because the increase in depth increases the injection costs (Kolenović, 2014).

Hydrodynamic criteria refer to the influence of formation water on CO_2 injection and storage. Formation water is very often present in active or depleted hydrocarbon reservoirs. Flow regime, salinity and pressure of formation water may have negative effect on CO_2 storing in terms of providing flow path for CO_2 leakage. By choosing the geological storage strategy in accordance with hydrodynamic regime, leakage of CO_2 can be avoided.

3.3 Techno-economic, social and regulatory criteria

Techno-economic criteria include pre-storage costs, costs related to storage site and storage monitoring costs. Pre-storage costs include costs for capture, transportation, as well as for licensing and conduction of prefeasibility and feasibility studies for characterization and selection of an adequate CO₂ storage site. Capital costs refer to infrastructure for CO₂ capture, transportation, and costs of injection wells and field facilities depending on storage option. Injection strategy determines optimal injection well pattern and needed surface facilities. Operation costs are also part of overall costs. Storage monitoring costs depend on duration and regulatory requirement, and they are excluded in storage cost estimates. Many CO₂ storage costs estimates are made, and it is shown that the range of costs is very variable, depending of storage option. Besides that, costs within one storage option depend on many above-mentioned criteria.

So, according to Hendriks et al. (2002) and Bock et al. (2003) the onshore most probable storage costs estimated by probabilistic assessment for saline formations in Europe (depths of 1000–3000 m) are 2.8 US\$/t CO₂ stored, and for onshore depleted oil and gas fields the most probable value at the same depths is 1.7 US\$/t CO₂ stored. These estimates didn't include capture and transportation costs. EOR- CO₂ storage option requires less costs then saline aquifers and depleted hydrocarbon reservoirs. This is understandable since EOR- CO₂ projects are not primarily intended to be used as a CO₂ storage and its application provides additional oil production, and therefore a significant revenue.

Social criteria refer to increasing the public understanding of CO_2 geological storage benefits for CO2 emissions mitigation. Also, it involves influence of CO_2 storage into the geological formations on surrounding population and environment.

The significant factors are regulatory issues, i.e. development and adoption of appropriate acts and regulations for CO_2 storage as the CSS legal framework and effects of political factors on commitments made through international agreements related to this issue.

In its "Roadmap for moving to a competitive low carbon economy in 2050" European Commission has pointed out that CCS technology has a leading role for CO2 emission mitigation (European Commission, 2011). The main regulation for CCS in Europe is the Directive on Geological Storage of Carbon Dioxide (Directive 2009/31/EC, 2009) brought by the European Parliament and the Council. It contains provision on CO2 capture, transportation and detailed requirements for storage sites from CO2 injection to monitoring.

4 CONCLUSION

The criteria that need to be considered for the implementation of CO_2 geological storage include: geological factors, physical, thermodynamic and hydrodynamic parameters, as well as the techno-economic, social and regulatory issues. According to many studies on CO_2 geological storage types, it is concluded that CO_2 storing in depleted hydrocarbon reservoirs is the most appropriate option from the aspect of storage safety.

Saline aquifers have largest storage capacity, but the storage in this type of geological formation is accompanied by a high risk of CO_2 migration and leakage due to a low degree of exploration and small number of relevant data.

From the techno-economic point of view, underground CO_2 storage during EOR- CO_2 process is less expensive than other types of storages, since in this case the primary purpose is enhanced oil recovery and the achieved revenue from additional oil production compensates CO_2 cost. CO_2 storage in unmined coal beds enables simultaneously additional coalbed methane production, but that storage type provides small capacity.

Main concern in implementing CO_2 geological storage is long term isolation of CO_2 , reasonable cost and minimized environmental impact, as well as development and adoption of regulations that are necessary for CSS technology deployment.

Acknowledgment

This article is the result of the project financed by the Ministry of Education and Science of Republic of Serbia (Project No. 33001). We thank the Ministry for the support.

REFERENCES

AMINU M. D. et al. (2017) A review of developments in carbon dioxide storage. *Applied Energy*, 208, pp. 1389-1419.

BACHU, S. (2000) Sequestration of CO_2 in geological media: criteria and approach for site selection in response to climate change. *Energy Conversion & Management*, 41, pp. 953-970.

BACHU, S. (2002) Sequestration of CO_2 in geological media in response to climate change: road map for site selection using the transform of the geological space into the CO_2 phase space. *Energy Conversion & Management*, 43, pp. 87-102.

BACHU, S. et al (2007) CO₂ storage capacity estimation: Methodology and gaps. *International Journal of Greenhouse Gas Control*, 1, pp. 304-443.

BOCK, B. et al (2003) Economic Evaluation of CO₂ Storage and Sink Options. DOE Research Report DE-FC26-00NT40937.

CGS EUROPE (n.d.) What does CO₂ geological storage really mean? [Online] Available from: <u>https://www.yumpu.com/en/document/view/37838457/what-does-co2-geologica</u> <u>1-storage-really-mean-co2geonet</u> [Accessed 30/05/2018].

CHADWICK, A. et al (2008) Best practice for the storage of CO_2 in saline aquifers-Observations and guidelines from the SACS and CO_2 STORE projects. Nottingham: British Geological Survey.

COOK P. (2012) Clean Energy, Climate and Carbon. Collingwood: CSIRO publishing.

CSLF (n.d.) Carbon Sequestration leadership forum. [Online] Available from: https://www.cslforum.org/cslf/Resources/Publications [Accessed 01/06/2018].

EUROPEAN PARLIAMENT AND OF THE COUNCIL (2009) Directive 2009/31/EC. *Official Journal of the European Union*, pp. 114-135.

EPA (2018) United States Environmental Protection Agency. [Online] Available from: https://www.epa.gov/ghgemissions/overview-greenhouse-gases [Accessed 10/06/2018].

EUROPEAN COMMISSION (2011) "Energy roadmap 2050". [Online] Available from: https://ec.europa.eu/energy/sites/ener/files/documents/2012_energy_roadmap_2050_en__0.pdf [Accessed 01/06/2018].

FRANKLIN M. ORR, JR. (2009) CO₂ capture and storage: are we ready? *Energy & Environmental Science*, pp. 449-458.

72

GLOBAL CCS INSTITUTE (2014) Are depleting oil and gas fields a good place to store CO₂? [Online] Available from: <u>http://www.globalccsinstitute.com/insights/authors</u>/<u>ChrisConsoli/2014/09/09/are-depleting-oil-and-gas-fields-good-place-store-co2</u>[Accessed 27/05/2018].

GLOBAL CCS INSTITUTE (2015) Secure geologic storage of CO₂.[Online] Available from: <u>https://hub.globalccsinstitute.com/publications/secure-geologic-storage-co2/secure-geologic-storage-co2</u> [Accessed 25/04/2018].

HENDRIKS, C. et al (2002) Global carbon dioxide storage potential and costs. Report Ecofys & The Netherland Institute of Applied Geoscience TNO, Ecofys Report EEP02002, pp. 63.

HSU, C. (2012) Site selection for carbon dioxide geological storage using analytic network process. *Separation and Purification Technology*, 94, pp.146–153.

IEA (2008) Energy Technology Perspectives 2008. [Online] Available from: http://www.iea.org/media/etp/etp2008.pdf [Accessed 20/04/2018].

IEA (2017) Tracking Progress: Carbon capture and storage. [Online] Available from: https://www.iea.org/etp/tracking2017/carboncaptureandstorage/ [Accessed 25/05/2018].

IEAGHG (2005) IEA Greenhouse Gas R&D Programme, Building the costs curves for CO₂ storage: North America. [Online] Available from: <u>http://www.ieaghg.org</u>/<u>docs/General_Docs/Reports/2005_03.pdf</u> [Accessed 01/06/2018].

IEAGHG (2007) IEA Greenhouse Gas R&D Programme. [Online] Available from: http://www.ieaghg.org/docs/general_publications/8.pdf [Accessed 29/05/2018].

IPCC (2005) IPCC Special Report on Carbon Dioxide Capture and Storage. [Online] Available from: <u>https://www.ipcc.ch/pdf/special-reports/srccs/srccs_wholereport.pdf</u> [Accessed 30/05/2018].

KAROVIĆ MARIČIĆ, V. et al (2015) Environmental benefits of enhanced oil recovery by CO₂ injection. In: *5th International Symposium on Mining and Environmental Protection, Vrdnik, Jun 2015*. University of Belgrade - Faculty of mining and geology, Belgrade, 2015, pp. 247-252.

KOLENOVIĆ, I. and SAFTIĆ, B. (2014) Geološko skladištenje ugljičnog dioksida. *Rudarsko-geološko-naftni zbornik*, 28, pp.9-22.

KUUSKRAA A. V. et al (2013) CO₂ Utilization from "Next Generation" CO₂ Enhanced Oil Recovery Technology. *Energy Procedia*, 37, pp. 6854 – 6866.

LLAMAS, B. et al (2014) Pre-injection Phase: Site Selection and Characterization, CO₂ Sequestration and Valorization. [Online] Available from: <u>https://www.intechopen.com</u> /books/co2-sequestration-and-valorization/pre-injection-phase-site-selection-and-characterization [Accessed 30/05/2018].

NETL (2018) National Energy Technology Laboratory. [Online] Available from: <u>https://www.netl.doe.gov/research/coal/carbon-storage/carbon-storage-faqs/how-can-</u> <u>co2-be-stored-underground</u> [Accessed 30/05/2018].

PRATAMA, E. et al (2017) Screening Criteria of Optimum Carbon Dioxide Injection for Enhanced Coalbed Methane Recovery and Prediction of Carbon Dioxide Storage Capacity: A Case Study in South Sumatera Basin, Indonesia. *CHEMICAL ENGINEERING TRANSACTIONS*, 56, pp. 997-1002.

TERRY, R. (2001) Enhanced Oil Recovery In: *Encyclopedia of Physical Science and Technology*. Third edition. Academic press, pp 503-518.

ZHAO, X. et al (2014) The CO₂ storage capacity evaluation: Methodology and determination of key factors. *Journal of the Energy Institute*, pp. 1-9.